10′ x 20′
INSTANT CANOPY

Zoom in to view your artwork (Ctrl+equal sign)

EXTREME CANOPY

STANDARD COLOR RANGE — POLY: 5000 PVC Coated Polyester

POLY	White	Black	Red	Green	Blue	Yellow
	CMYK: 0-0-0-0 Pantone: White	CMYK: 62-56-51-100 Pantone: Black 6 c	CMYK: 0-100-75-30 Pantone: 187c	CMYK: 90-0-99-56 Pantone: 7757c	CMYK: 100-72-0-18 Pantone: 7686c	CMYK: 0-21-93-1 Pantone: 123c

PMS COLOUR MATCHING

PMS	PMS	PMS	PMS

All printing is done using CMYK on a large format printer.

Pantone Colours / PMS can be supplied they will be converted to a CMYK breakdown for digital printing.

Please state to our Graphics Coordinator if you require colour matching to either a PMS colour or a physical sample.

While we make every effort to match PMS colours, slight variation in colour will occur.

BINDING COLOUR - POLY ROOF ONLY

WHITE

Binding - The fabric used to join roof panels together.

The colour shown in the above box indicates the colour of the binding used on your order.

Any Standard Colour from our range can be selected to complete your order.

Custom coloured binding is available, please contact our Graphics Coordinator for a quote.

ROOF & VALANCE PANELS

LEFT ROOF PANEL



FRONT ROOF PANEL



RIGHT ROOF PANEL



BACK ROOF PANEL



LEFT VALANCE PANEL

FRONT VALANCE PANEL

RIGHT VALANCE PANEL

BACK VALANCE PANEL

INSIDE FULL WALLS

LEFT WALL INSIDE PANEL



FRONT WALL INSIDE PANEL

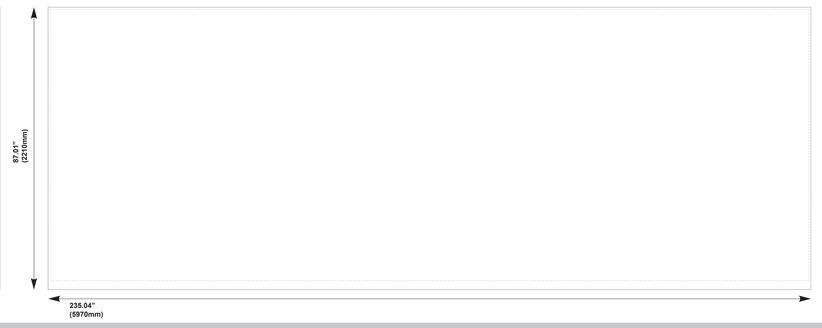

RIGHT WALL INSIDE PANEL

BACK WALL INSIDE PANEL

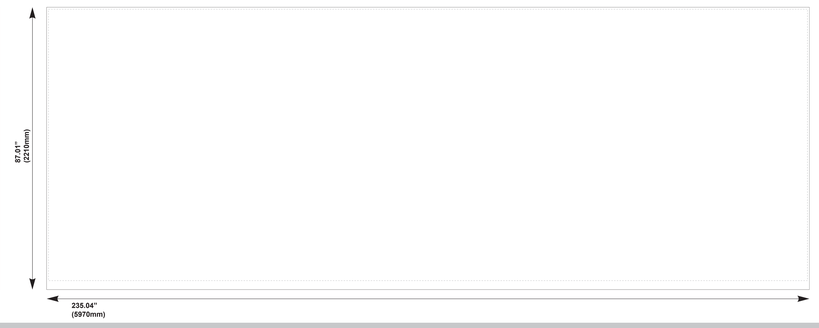

OUTSIDE FULL WALLS

LEFT WALL OUTSIDE PANEL



FRONT WALL OUTSIDE PANEL

RIGHT WALL OUTSIDE PANEL



BACK WALL OUTSIDE PANEL

INSIDE HALF WALLS

LEFT HALF-WALL INSIDE PANEL

FRONT HALF-WALL INSIDE PANEL

RIGHT HALF-WALL INSIDE PANEL

BACK HALF-WALL INSIDE PANEL

OUTSIDE HALF WALLS

LEFT HALF-WALL OUTSIDE PANEL

FRONT HALF-WALL OUTSIDE PANEL

RIGHT HALF-WALL OUTSIDE PANEL

BACK HALF-WALL OUTSIDE PANEL

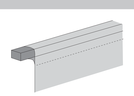

Half Wall Note:
Half Walls are folded over a crossbar and stitched onto the inside (as shown).
For outside half wall printing, the artwork should be up to the designated "top of the half wall line". On the inside half wall artwork should finish at the stitching line.

Key

- Edge of panel
- Stitching line
- Top of the half wall

Please Note:
All artwork is printed in CMYK, please convert all PMS or RGB artwork to equivalent CMYK colour break downs. Please be aware that slight colour variation may occur in the printing process as colours displayed on a monitor can change when printed.
Place artwork in the Design Layer of this document.

This template is designed at a 10% scale of the final product. Rasterised artwork supplied at 300dpi to suit this template size is the minimum requirement for a high quality final print.

Copyright Extreme Canopy 2018

Zoom in to view your artwork (Ctrl+equal sign)